## **ENCODE** Discussion

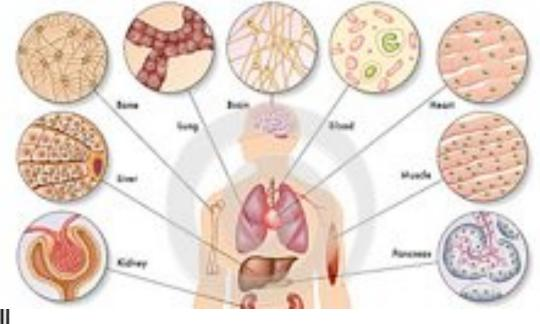
Michael Schatz & Jesse Gillis

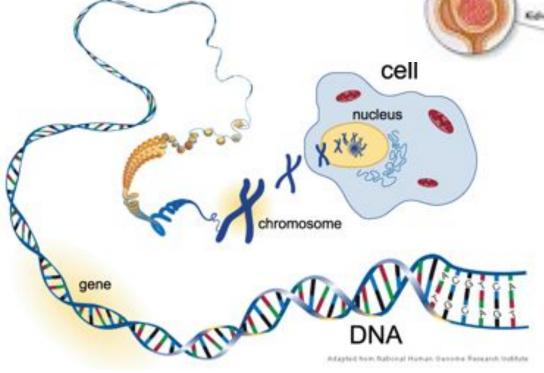
Sept 26, 2014 WSBS Genomics



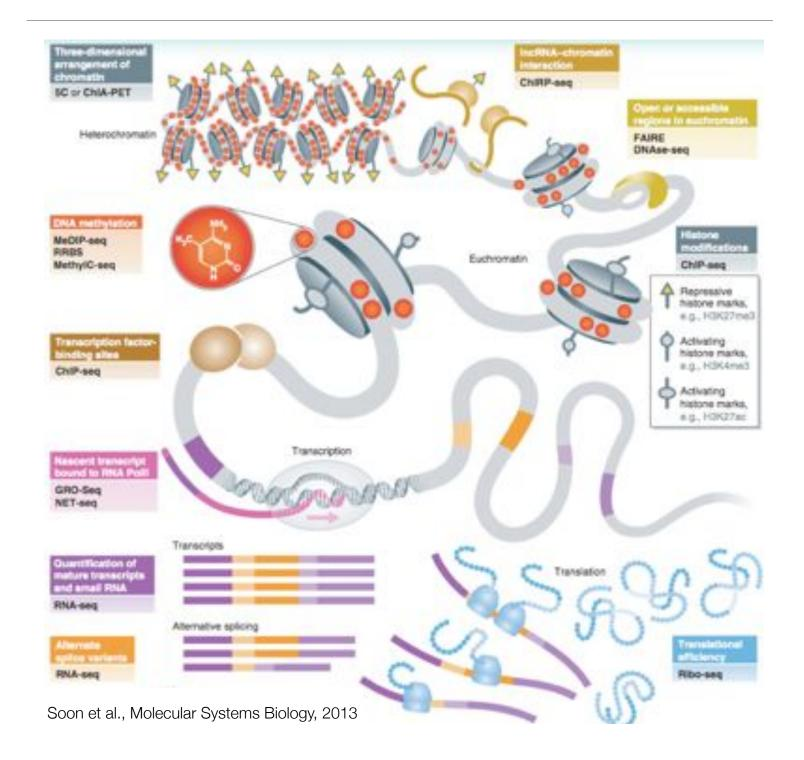
### Cells & DNA

Each cell of your body contains an exact copy of your 3 billion base pair genome.





Your specific nucleotide sequence encodes the genetic program for your cells and ultimately your traits



# ARTICLE

# An integrated encyclopedia of DNA elements in the human genome

The ENCODE Project Consortium\*

The human genome encodes the blueprint of life, but the function of the vast majority of its nearly three billion bases is unknown. The Encyclopedia of DNA Elements (ENCODE) project has systematically mapped regions of transcription, transcription factor association, chromatin structure and histone modification. These data enabled us to assign biochemical functions for 80% of the genome, in particular outside of the well-studied protein-coding regions. Many discovered candidate regulatory elements are physically associated with one another and with expressed genes, providing new insights into the mechanisms of gene regulation. The newly identified elements also show a statistical correspondence to sequence variants linked to human disease, and can thereby guide interpretation of this variation. Overall, the project provides new insights into the organization and regulation of our genes and genome, and is an expansive resource of functional annotations for biomedical research.

doi:10.1038/nature11247

ARTICLE

# An integrated encyclopedia of DNA elements in the human genome

The ENCODE Project Consortium\*

### ARTICLE

doi:10.1038/nature11232

The accessible chromatin landscape of the human genome

### ARTICLE

doi:10.1038/nature11212

An expansive human regulatory lexicon encoded in transcription factor footprints

### ARTICLE

doi:10.1038/nature1124

Architecture of the human regulatory network derived from ENCODE data

#### LETTER

The long-range interaction landscape of gene promoters

### ARTICLE

doi:10.1038/nature11233

Landscape of transcription in human cells

# An integrated encyclopedia of DNA elements in the human genome

The ENCODE Project Consortium\*

#### ARTICLE

doi:10.1038/nature111

The accessible chromatin landscape of the human genome

#### Research

Long noncoding RNAs are rarely translated in two human cell lines

#### Research

Discovery of hundreds of mirtrons in mouse and human small RNA data

#### Resource

GENCODE: The reference human genome annotation for The ENCODE Project

#### Research

Personal and population genomics of human regulatory variation

#### Research

Deep sequencing of subcellular RNA fractions shows splicing to be predominantly co-transcriptional in the human genome but inefficient for IncRNAs

#### Method

Combining RT-PCR-seq and RNA-seq to catalog all genic elements encoded in the human genome

#### ARTICLE

i:10.1038/nat

Architecture of the human regulatory network derived from ENCODE data

#### LETTER

0.1038/nature1

The long-range interaction landscape of gene promoters

#### Method

Predicting cell-type-specific gene expression from regions of open chromatin

#### Resource

ChIP-seq guidelines and practices of the ENCODE and modENCODE consortia

#### Resource

Annotation of functional variation in personal genomes using RegulomeDB

#### Method

Linking disease associations with regulatory information in the human genome

#### RESEARCH

Open Access

Modeling gene expression using chromatin features in various cellular contexts

#### ARTICLE

ol-10 1039/estura1

Landscape of transcription in human cells

#### ARTICLE

10 1038 (material)

An expansive human regulatory lexicon encoded in transcription factor footprints

#### RESEARCH

Open Acce

Cell type-specific binding patterns reveal that TCF7L2 can be tethered to the genome by association with GATA3

#### RESEARCH

Open Acces

Functional analysis of transcription factor binding sites in human promoters

#### RESEARCH

Open Acces

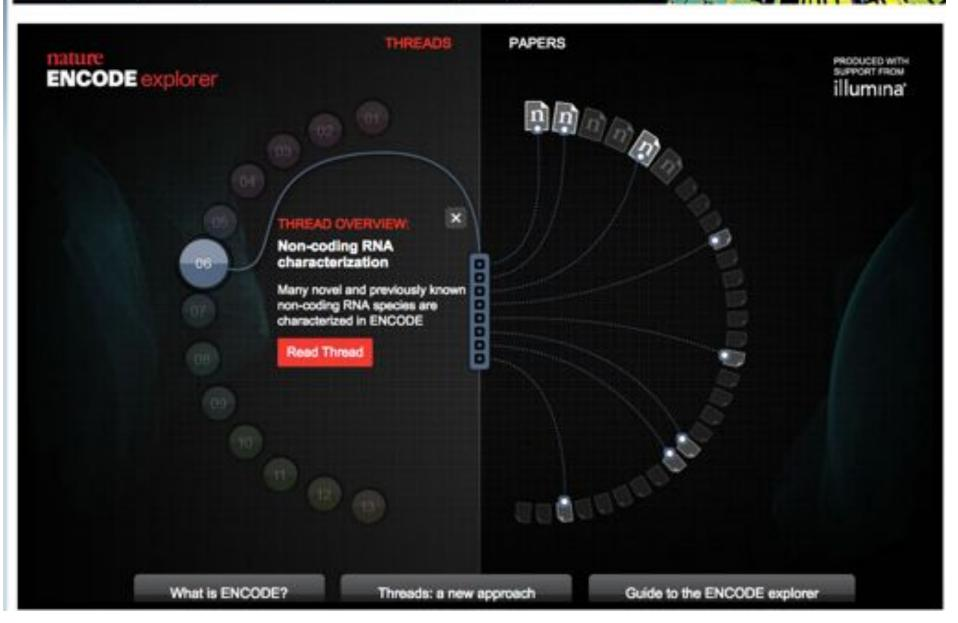
Analysis of variation at transcription factor binding sites in *Drosophila* and humans

#### RESEARCH

Open Acces

Classification of human genomic regions based on experimentally determined binding sites of more than 100 transcription-related factors

# Nature ENCODE Home Research Threads Additional Research News and Comment About Sponsor





#### Production Groups

- C Broad Institute
- Cold Spring Harber;
   Centre for Genomic Regulation (CRG);
- O University of Connecticut Health Center: UCSD
- O MudeonAlpha; Pennsylvania State; UC Ivine; Duke; Callech
- UCSD: Salk Institute: Joint Genome Institute: Lawrence Berkeley National Laboratory; UCSD:
- Stanford, University of Chicago; Yale.
- University of Washington, Fred Hutchinson Cancer Research Center; University of Massachusetts Medical School.

#### **Data Coordination Center**

C Stanford, UCSC

#### Data Analysis Center

University of Massachusetts Medical School, Yale, MT. Stanford, Harvard, University of Washington.

#### **Technology Development Groups**

- O MIT
- Washington University, St. Louis.
- () USC: Ono State University, UC, Davis
- University of Washington
- Stoon-Kettering: Well Cornell Medical College.
- Princeton, Weldmann
- Q University of Michigan
- @ Broad Institute
- University of Washington, UCSF
- O Advanced RNA Technologies, LLC
- Harvard

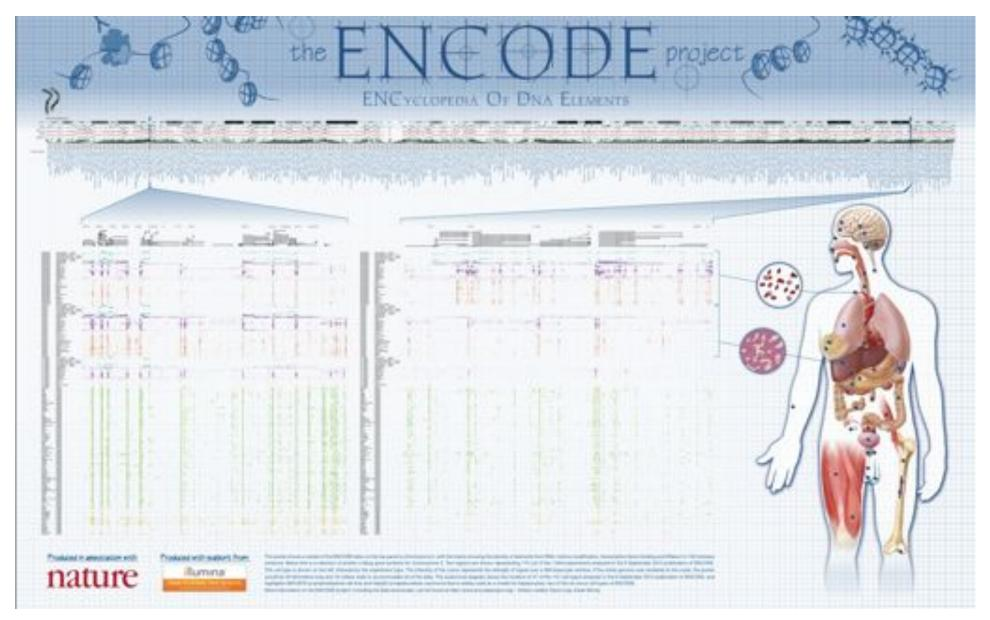
#### Computational Analysis Groups

- Berkeley, Wayne State University
- OMI
- University of Wisconsin
- Sloan-Kattering: Broad Institute:
- Stanford
- QUELA

#### Affiliated Groups

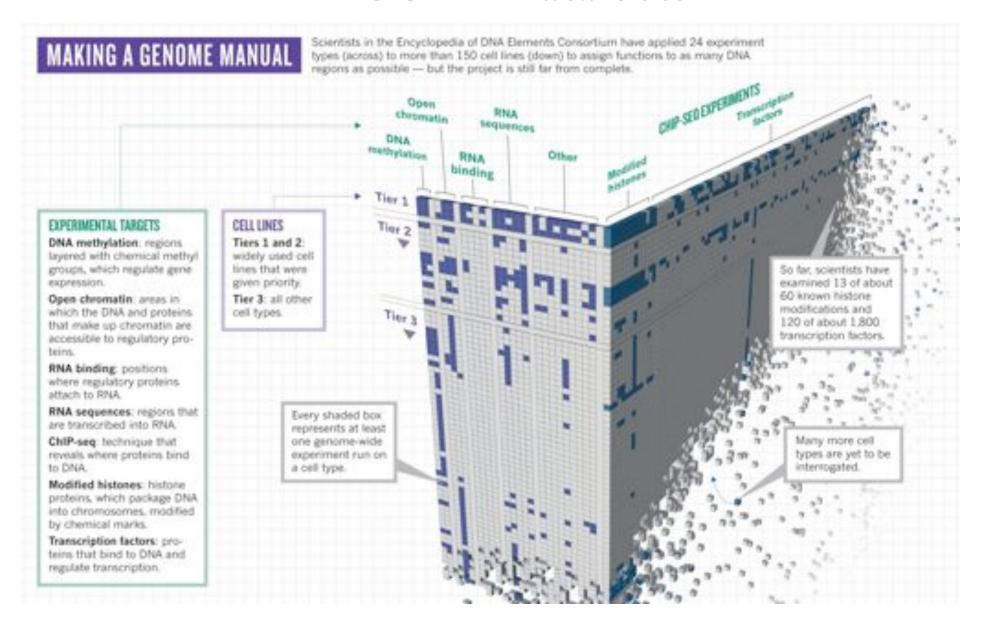
- Welcome Trust Sanger Invittute
- Florida State University

### **ENCODE** Data Sets



1,640 data sets total over 147 different cell types

### **ENCODE** Data Sets



1,640 data sets total over 147 different cell types

# Cell Types

### Tier I (3 samples, most complete analysis)

- GM12878 (NA12878): a lymphoblastoid cell line produced from the blood of a female donor with northern and western European ancestry by EBV transformation.
   It was one of the original HapMap cell lines and has been deeply sequenced using the Solexa/Illumina platform.
- K562: an immortalized cell line produced from a female patient with chronic myelogenous leukemia (CML). It is a widely used model for cell biology, biochemistry, and erythropoiesis. It grows well, is transfectable, and represents the mesoderm linage.
- HI-hESC: HI-human embryonic stem cells

### Tier 2 (9 samples, intermediate analysis)

- HeLa-S3: cervical carcinoma cells
- **HepG2:** hepatoblastoma cells & model system for metabolism disorders
- HUVECs: Primary (non-transformed) human umbilical vein endothelial cells
- Several other major cell lines from cancer and normal tissues

### Tier 3 (135 samples, partial analysis)

- Everything else: many major cell lines and body organs

# **Assays**

### RNA transcribed regions

- RNA-seq: General sequencing of RNA
- CAGE: Identify transcription start sites
- RNA-PET: full length RNA analysis and manual annotation

### 2. Protein-coding regions

Mass Spectrometry: Sequencing of proteins

### 3. Transcription-factor-binding sites

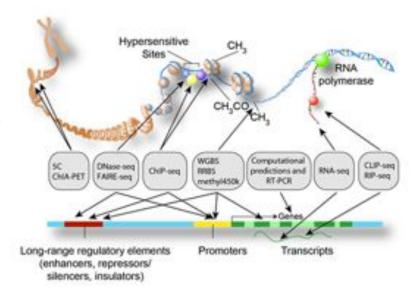
- ChIP-seq: 119 of 1,800 known transcription factors
- DNase-seq: open chromatin accessible to Dnase I cutting, "hallmark of regulatory regions"

### 4. Chromatin structure

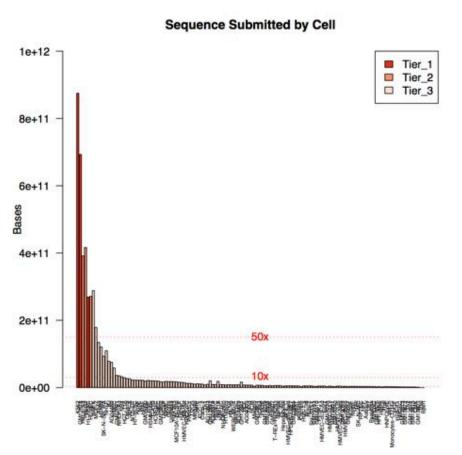
- DNase-seq: 13 of more than 60 currently known histone or DNA modifications
- FAIRE-seq: nucleosome-depleted regions
- Histone ChIP-seq: histone proteins pull down and sequencing
- MNase-seq: nucleosome identification

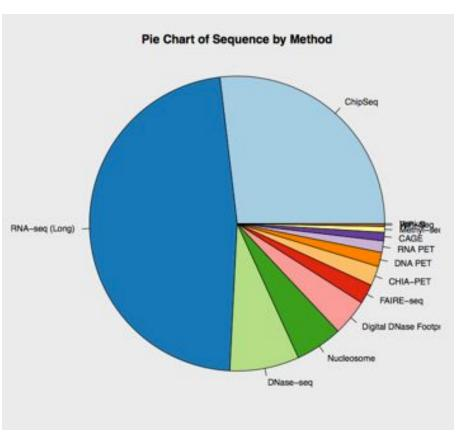
### 5. DNA methylation sites

RRBS assay: Methyl-seq at targeted sites near restriction binding sites



# Data Summary

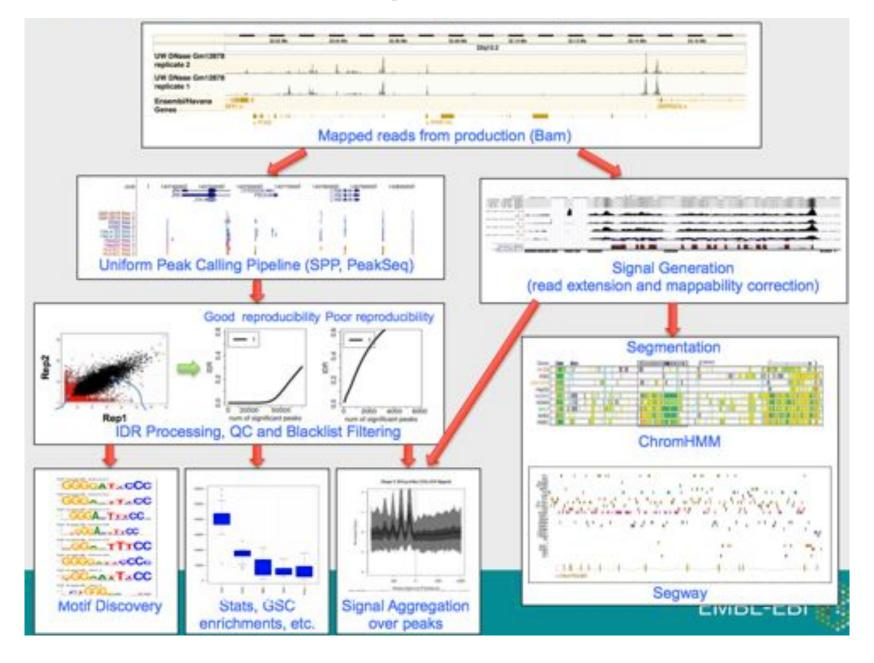




16031 files 1847 Experiments

>5 TeraBases 1716x of the Human Genome

### Data Analysis Overview



# Major Findings



- 1. The vast majority (80.4%) of the human genome participates in at least one biochemical RNA- and/or chromatin-associated event in at least one cell type.
- 2. Primate-specific elements as well as elements without detectable mammalian constraint show, in aggregate, evidence of negative selection; thus, some of them are expected to be functional.
- 3. Classifying the genome into seven chromatin states indicates an initial set of 399,124 regions with enhancer-like features and 70,292 regions with promoter-like features, as well as hundreds of thousands of quiescent regions. High-resolution analyses further subdivide the genome into thousands of narrow states with distinct functional properties.
- 4. It is possible to correlate quantitatively RNA sequence production and processing with both chromatin marks and transcription factor binding at promoters, indicating that promoter functionality can explain most of the variation in RNA expression.
- 5. Many non-coding variants in individual genome sequences lie in ENCODE-annotated functional regions; this number is at least as large as those that lie in protein-coding genes.
- 6. Single nucleotide polymorphisms (SNPs) associated with disease by GWAS are enriched within non-coding functional elements, with a majority residing in or near ENCODE-defined regions that are outside of protein-coding genes. In many cases, the disease phenotypes can be associated with a specific cell type or transcription factor.

# Major Findings



- 1. The vast majority (80.4%) of the human genome participates in at least one biochemical RNA-and/or chromatin-associated event in at least one cell type.
- 2. Primate-specific elements as well as elements without detectable mammalian constraint show, in aggregate, evidence of negative selection; thus, some of them are expected to be functional.
- 3. Classifying the genome into seven chromatin states indicates an initial set of 399,124 regions with enhancer-like features and 70,292 regions with promoter-like features, as well as hundreds of thousands of quiescent regions. High-resolution analyses further subdivide the genome into thousands of narrow states with distinct functional properties.
- 4. It is possible to correlate quantitatively RNA sequence production and processing with both chromatin marks and transcription factor binding at promoters, indicating that promoter functionality can explain most of the variation in RNA expression.
- 5. Many non-coding variants in individual genome sequences lie in ENCODE-annotated functional regions; this number is at least as large as those that lie in protein-coding genes.
- 6. Single nucleotide polymorphisms (SNPs) associated with disease by GWAS are enriched within non-coding functional elements, with a majority residing in or near ENCODE-defined regions that are outside of protein-coding genes. In many cases, the disease phenotypes can be associated with a specific cell type or transcription factor.

### Summary of ENCODE elements

"Accounting for all these elements, a surprisingly large amount of the human genome, 80.4%, is covered by at least one ENCODE-identified element"

- 62% transcribed
- 56% enriched for histone marks
- 15% open chromatin
- 8% TF binding
- 19% At least one DHS or TF Chip-seq peak
- 4% TF binding site motif
- (Note protein coding genes comprise ~2.94% of the genome)

"Given that the ENCODE project did not assay all cell types, or all transcription factors, and in particular has sampled few specialized or developmentally restricted cell lineages, these proportions must be underestimates of the total amount of functional bases."

### Redefining the concept of a gene

As a consequence of both the expansion of genic regions by the discovery of new isoforms and the identification of novel intergenic transcripts, there has been a marked increase in the number of intergenic regions (from 32,481 to 60,250) due to their fragmentation and a decrease in their lengths (from 14,170 bp to 3,949 bp median length; Fig. 6). Concordantly, we observed an increased overlap of genic regions. As the determination of genic regions is currently defined by the cumulative lengths of the isoforms and their genetic association to phenotypic characteristics, the likely continued reduction in the lengths of intergenic regions will steadily lead to the overlap of most genes previously assumed to be distinct genetic loci. This supports and is consistent with earlier observations of a highly interleaved transcribed genome12, but more importantly, prompts the reconsideration of the definition of a gene. As this is a consistent characteristic of annotated genomes, we would propose that the transcript be considered as the basic atomic unit of inheritance. Concomitantly, the term gene would then denote a higher-order concept intended to capture all those transcripts (eventually divorced from their genomic locations) that contribute to a given phenotypic trait. Co-published ENCODE-related papers can be explored online via the Nature ENCODE explorer (http://www.nature.com/ENCODE), a specially designed visualization tool that allows users to access the linked papers and investigate topics that are discussed in multiple papers via thematically organized threads.

# Landscape of transcription in human cells Djebali et al. (2012) *Nature*. doi:10.1038/nature11233

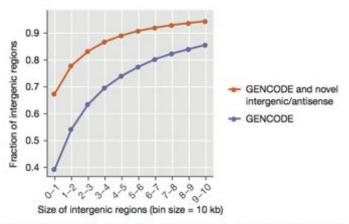


Figure 6 | Size distribution of intergenic regions. Novel genes increase the proportion of small intergenic regions.

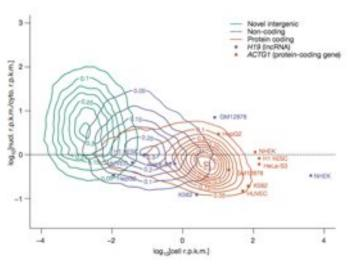


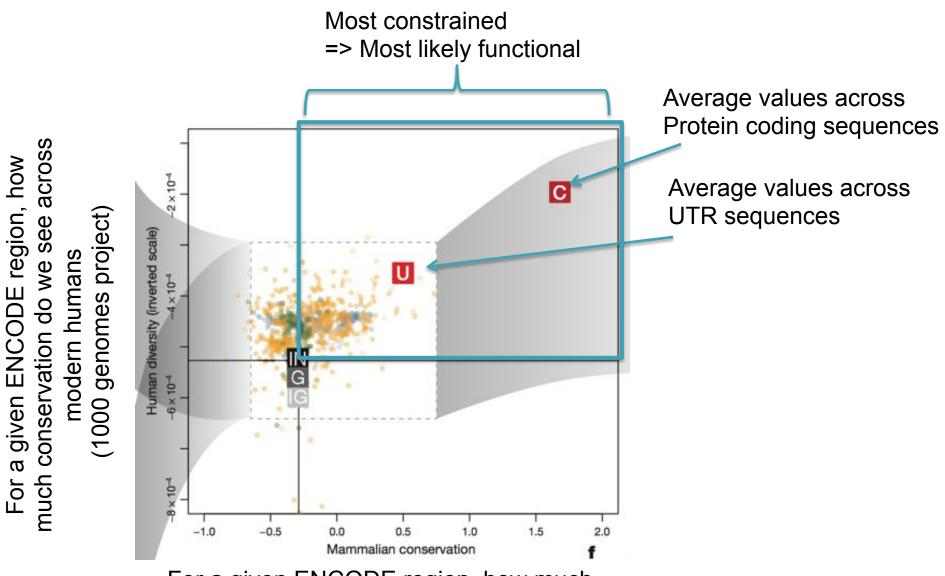
Figure 3 | Abundance of gene types in cellular compartments. Two-dimensional kernel density plots of nuclear over cytosolic enrichment (*y* axis) versus overall gene expression in the whole cell extract (*x* axis), for protein coding, long non-coding and novel genes over all cell lines. Only genes present

# Major Findings



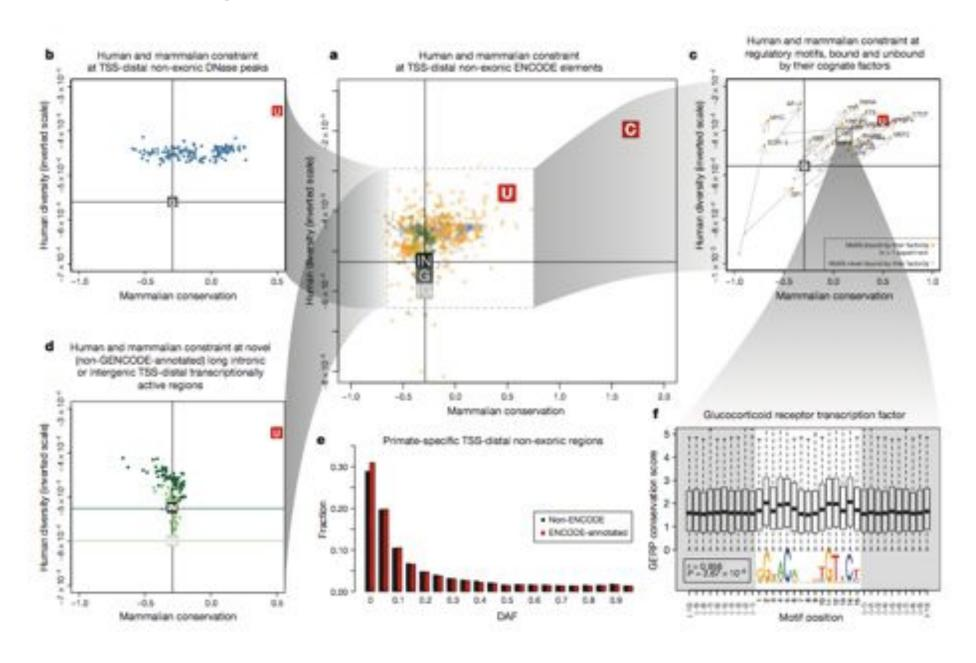
- 1. The vast majority (80.4%) of the human genome participates in at least one biochemical RNA- and/or chromatin-associated event in at least one cell type.
- 2. Primate-specific elements as well as elements without detectable mammalian constraint show, in aggregate, evidence of negative selection; thus, some of them are expected to be functional.
- 3. Classifying the genome into seven chromatin states indicates an initial set of 399,124 regions with enhancer-like features and 70,292 regions with promoter-like features, as well as hundreds of thousands of quiescent regions. High-resolution analyses further subdivide the genome into thousands of narrow states with distinct functional properties.
- 4. It is possible to correlate quantitatively RNA sequence production and processing with both chromatin marks and transcription factor binding at promoters, indicating that promoter functionality can explain most of the variation in RNA expression.
- 5. Many non-coding variants in individual genome sequences lie in ENCODE-annotated functional regions; this number is at least as large as those that lie in protein-coding genes.
- 6. Single nucleotide polymorphisms (SNPs) associated with disease by GWAS are enriched within non-coding functional elements, with a majority residing in or near ENCODE-defined regions that are outside of protein-coding genes. In many cases, the disease phenotypes can be associated with a specific cell type or transcription factor.

# Impact and Evidence of Selection



For a given ENCODE region, how much conservation do we see across 24 sequenced mammalian genomes?

### Impact and Evidence of Selection



### Impact and Evidence of Selection



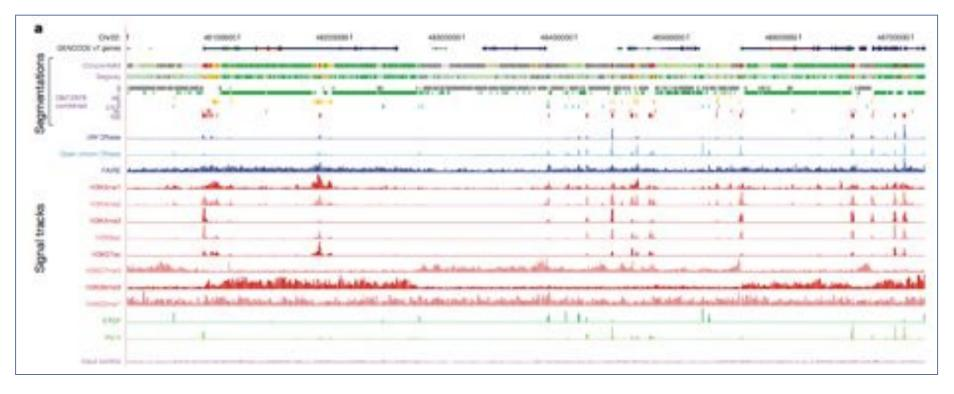
- From comparative genomic studies, at least 3–8% of bases are under purifying (negative) selection, indicating that these bases may potentially be functional.
- Most primate-specific sequence is due to retrotransposon activity, but an appreciable proportion is non-repetitive primate-specific sequence. Of 104,343,413 primate-specific bases (excluding repetitive elements), 67,769,372 (65%) are found within ENCODE-identified elements.
- ... An appreciable proportion of the unconstrained elements are lineagespecific elements required for organismal function, consistent with longstanding views of recent evolution, and the remainder are probably 'neutral' elements that are not currently under selection but may still affect cellular or larger scale phenotypes without an effect on fitness.

# Major Findings



- 1. The vast majority (80.4%) of the human genome participates in at least one biochemical RNA- and/or chromatin-associated event in at least one cell type.
- 2. Primate-specific elements as well as elements without detectable mammalian constraint show, in aggregate, evidence of negative selection; thus, some of them are expected to be functional.
- 3. Classifying the genome into seven chromatin states indicates an initial set of 399,124 regions with enhancer-like features and 70,292 regions with promoter-like features, as well as hundreds of thousands of quiescent regions. High-resolution analyses further subdivide the genome into thousands of narrow states with distinct functional properties.
- 4. It is possible to correlate quantitatively RNA sequence production and processing with both chromatin marks and transcription factor binding at promoters, indicating that promoter functionality can explain most of the variation in RNA expression.
- 5. Many non-coding variants in individual genome sequences lie in ENCODE-annotated functional regions; this number is at least as large as those that lie in protein-coding genes.
- 6. Single nucleotide polymorphisms (SNPs) associated with disease by GWAS are enriched within non-coding functional elements, with a majority residing in or near ENCODE-defined regions that are outside of protein-coding genes. In many cases, the disease phenotypes can be associated with a specific cell type or transcription factor.

# Signal Integration



Lebel	Description	Details*	Colour
CTCF	CTCF-enriched element	Sites of CTCF signal lacking histone modifications, often associated with open chromatin. Many probably have a function in insulator assays, but because of the multifunctional nature of CTCF, we are conservative in our description. Also enriched for the cohesin components RAD21 and SMC3; CTCF is known to recruit the cohesin complex.	Turquoise
E	Predicted enhancer	Regions of open chromatin associated with H3K4me1 signal. Enriched for other enhancer- associated marks, including transcription factors known to act at enhancers. In enhancer assays, many of these (> 50%) function as enhancers. A more conservative alternative would be ob- regulatory regions. Enriched for sites for the proteins encoded by EP300, FOS, FOSL1, GATA2, HDACB, JUNB, JUND, NFE2, SMARCA4, SMARCB1, SIRT6 and TAL1 genes in K562 cells. Have nuclear and whole-cell RNA signal, particularly poly(A)— fraction.	Orange
PF	Predicted promoter flanking region	Regions that generally surround TSS segments (see below).	Light red
R	Predicted repressed or low-activity region	This is a merged state that includes H3K27me3 polycomb-enriched regions, along with regions that are silent in terms of observed signal for the input assays to the segmentations (low or no signal). They may have other signals (for example, RNA, not in the segmentation input data). Enriched for sites for the proteins encoded by REST and some other factors (for example, protein encoded by REST and some other factors (for example, protein encoded by REST and some other factors (for example, protein).	Grey
TSS	Predicted promoter region including TSS	Found close to or overlapping GENCODE TSS sites. High precision/recall for TSSs. Enriched for H3K4me3. Sites of open chromatin. Enriched for transcription factors known to act close to promoters and polymerases Poil II and Poil III. Short RNAs are most enriched in these segments.	Bright red
T	Predicted transcribed region	Overlap gene bodies with H3K36me3 transcriptional elongation signal. Enriched for phosphorylated form of Pol II signal (elongating polymerase) and poly(A)* RNA, especially cytoplasmic.	Dark green
WE	Predicted weak enhancer or open chromatin cis-regulatory element	Similar to the E state, but weaker signals and weaker enrichments.	Yellow

- Summarize the individual assays into 7 functional/ regulatory states using an HMM across the genome
- QB next week!

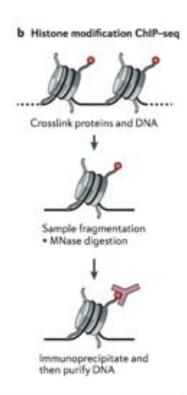
# Major Findings



- 1. The vast majority (80.4%) of the human genome participates in at least one biochemical RNA- and/or chromatin-associated event in at least one cell type.
- 2. Primate-specific elements as well as elements without detectable mammalian constraint show, in aggregate, evidence of negative selection; thus, some of them are expected to be functional.
- 3. Classifying the genome into seven chromatin states indicates an initial set of 399,124 regions with enhancer-like features and 70,292 regions with promoter-like features, as well as hundreds of thousands of quiescent regions. High-resolution analyses further subdivide the genome into thousands of narrow states with distinct functional properties.
- 4. It is possible to correlate quantitatively RNA sequence production and processing with both chromatin marks and transcription factor binding at promoters, indicating that promoter functionality can explain most of the variation in RNA expression.
- 5. Many non-coding variants in individual genome sequences lie in ENCODE-annotated functional regions; this number is at least as large as those that lie in protein-coding genes.
- 6. Single nucleotide polymorphisms (SNPs) associated with disease by GWAS are enriched within non-coding functional elements, with a majority residing in or near ENCODE-defined regions that are outside of protein-coding genes. In many cases, the disease phenotypes can be associated with a specific cell type or transcription factor.

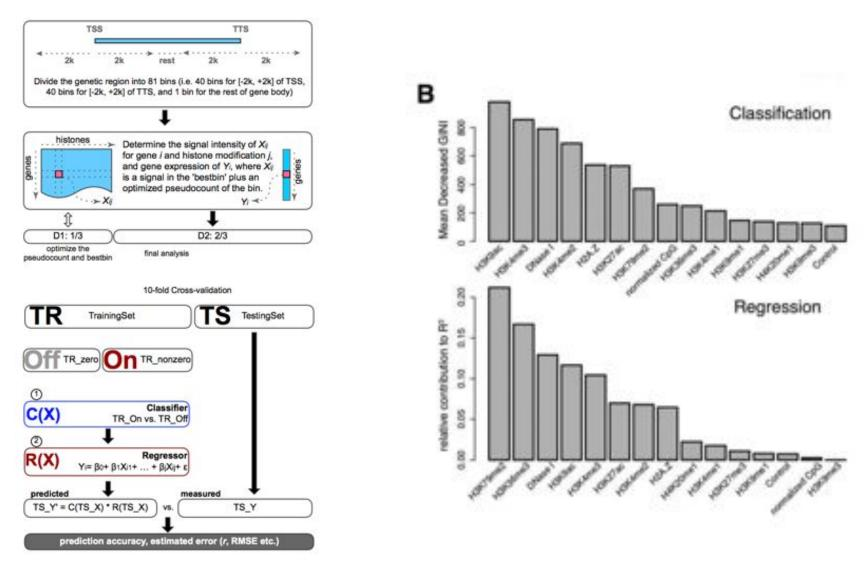
### Histone Modifications

- Histones are the proteins around which DNA is wound into nucleosomes and at a higher level chromatin
- Histone modifications have been previously reported to indicate repressive/activating functional state
- Use ChIP-seq techniques to locate where they are in the genome
  - Cannot be predicted from sequence composition alone, highly dependent on cell type and cell state)



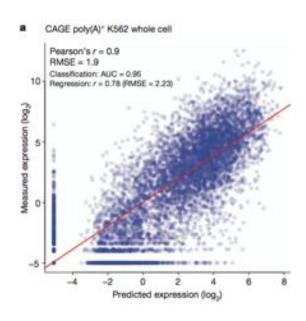
Histone modification or variant.	Signal characteristics	Putative functions
H2A.Z	Peak	Histone protein variant (H2AZ) associated with regulatory elements with dynamic chromatin
H3K4me1	Peak/region	Mark of regulatory elements associated with enhancers and other distal elements, but also enriched downstream of transcription starts
H3K4me2	Peak	Mark of regulatory elements associated with promoters and enhancers
H3K4me3	Peak	Mark of regulatory elements primarily associated with promoters/transcription starts
НЗК9ас	Peak	Mark of active regulatory elements with preference for promoters
H3K9me1	Region	Preference for the 5' end of genes
H3K9me3	Peak/region	Repressive mark associated with constitutive heterochromatin and repetitive elements
H3K27ac	Peak	Mark of active regulatory elements; may distinguish active enhancers and promoters from their inactive counterparts
H3K27me3	Region	Repressive mark established by polycomb complex activity associated with repressive domains and silent developmental general
H3K36me3	Region	Elongation mark associated with transcribed portions of genes, with preference for 3' regions after intron 1
H3K79me2	Region	Transcription-associated mark, with preference for 5' end of genes
H4K20me1	Region	Preference for 5' end of genes

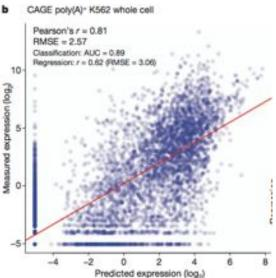
## **Expression Modeling**



Modeling gene expression using chromatin features in various cellular context Dong et al. (2012) *Genome Biology.* 12:R53

## **Expression Modeling**





- Developed predictive models to explore the interaction between histone modifications and transcription factor binding towards level of transcription
- The best models had two components: an initial classification component (on/off) and a second quantitative model component
- Together, these correlation models indicate both that a limited set of chromatin marks are sufficient to 'explain' transcription and that a variety of transcription factors might have broad roles in general transcription levels across many genes

Figure 2 | Modelling transcription levels from histone modification and transcription-factor-binding patterns. a, b, Correlative models between either histone modifications or transcription factors, respectively, and RNA production as measured by CAGE tag density at TSSs in K562 cells. In each case the scatter plot shows the output of the correlation models (x axis) compared to observed values (y axis). The bar graphs show the most important histone modifications (a) or transcription factors (b) in both the initial classification phase (top bar graph) or the quantitative regression phase (bottom bar graph), with larger values indicating increasing importance of the variable in the model. Further analysis of other cell lines and RNA measurement types is reported elsewhere 19,79. AUC, area under curve; Gini, Gini coefficient; RMSE, root mean square error.

# Major Findings



- 1. The vast majority (80.4%) of the human genome participates in at least one biochemical RNA- and/or chromatin-associated event in at least one cell type.
- 2. Primate-specific elements as well as elements without detectable mammalian constraint show, in aggregate, evidence of negative selection; thus, some of them are expected to be functional.
- 3. Classifying the genome into seven chromatin states indicates an initial set of 399,124 regions with enhancer-like features and 70,292 regions with promoter-like features, as well as hundreds of thousands of quiescent regions. High-resolution analyses further subdivide the genome into thousands of narrow states with distinct functional properties.
- 4. It is possible to correlate quantitatively RNA sequence production and processing with both chromatin marks and transcription factor binding at promoters, indicating that promoter functionality can explain most of the variation in RNA expression.
- 5. Many non-coding variants in individual genome sequences lie in ENCODE-annotated functional regions; this number is at least as large as those that lie in protein-coding genes.
- 6. Single nucleotide polymorphisms (SNPs) associated with disease by GWAS are enriched within non-coding functional elements, with a majority residing in or near ENCODE-defined regions that are outside of protein-coding genes. In many cases, the disease phenotypes can be associated with a specific cell type or transcription factor.

## Many variants in ENCODE-regions

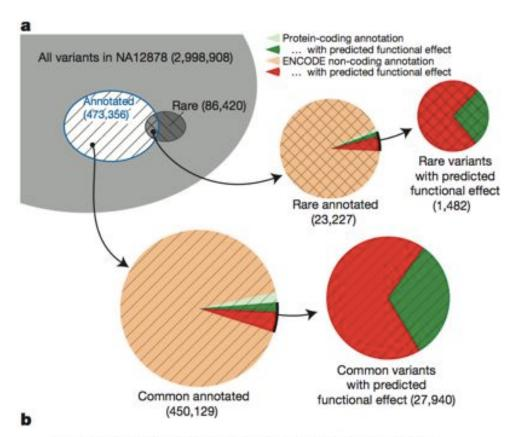


Figure 9 | Examining ENCODE elements on a per individual basis in the normal and cancer genome. a, Breakdown of variants in a single genome (NA12878) by both frequency (common or rare (that is, variants not present in the low-coverage sequencing of 179 individuals in the pilot 1 European panel of the 1000 Genomes project<sup>55</sup>)) and by ENCODE annotation, including protein-coding gene and non-coding elements (GENCODE annotations for protein-coding genes, pseudogenes and other ncRNAs, as well as transcription-factor-binding sites from ChIP-seq data sets, excluding broad annotations such as histone modifications, segmentations and RNA-seq). Annotation status is further subdivided by predicted functional effect, being non-synonymous and missense mutations for protein-coding regions and variants overlapping bound transcription factor motifs for non-coding element annotations. A substantial proportion of variants are annotated as having predicted functional effects in the non-coding category. b, One of several relatively rare occurrences, where

Breakdown of variants by frequency

- Common or Rare (that is, variants not present in the low-coverage sequencing of 179 individuals in the pilot I European panel of the 1000 Genomes project)
- ENCODE annotation, including proteincoding gene and non-coding elements

Annotation status is further subdivided by predicted functional effect

 non-synonymous and missense mutations for protein-coding regions and variants overlapping bound transcription factor motifs for non-coding element annotations.

A substantial proportion of variants are annotated as having predicted functional effects in the non-coding category.

# Major Findings



- 1. The vast majority (80.4%) of the human genome participates in at least one biochemical RNA- and/or chromatin-associated event in at least one cell type.
- 2. Primate-specific elements as well as elements without detectable mammalian constraint show, in aggregate, evidence of negative selection; thus, some of them are expected to be functional.
- 3. Classifying the genome into seven chromatin states indicates an initial set of 399,124 regions with enhancer-like features and 70,292 regions with promoter-like features, as well as hundreds of thousands of quiescent regions. High-resolution analyses further subdivide the genome into thousands of narrow states with distinct functional properties.
- 4. It is possible to correlate quantitatively RNA sequence production and processing with both chromatin marks and transcription factor binding at promoters, indicating that promoter functionality can explain most of the variation in RNA expression.
- 5. Many non-coding variants in individual genome sequences lie in ENCODE-annotated functional regions; this number is at least as large as those that lie in protein-coding genes.
- 6. Single nucleotide polymorphisms (SNPs) associated with disease by GWAS are enriched within non-coding functional elements, with a majority residing in or near ENCODE-defined regions that are outside of protein-coding genes. In many cases, the disease phenotypes can be associated with a specific cell type or transcription factor.

### **ENCODE** and Disease

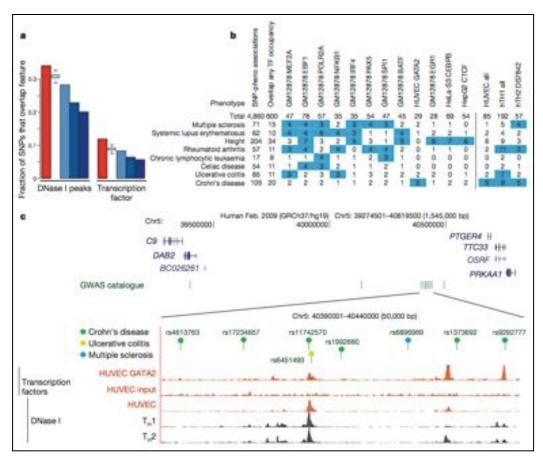


Figure 10 | Comparison of genome-wide-association-study-identified loci with ENCODE data. a, Overlap of lead SNPs in the NHGRI GWAS SNP catalogue (June 2011) with DHSs (left) or transcription-factor-binding sites (right) as red bars compared with various control SNP sets in blue. The control SNP sets are (from left to right): SNPs on the Illumina 2.5M chip as an example of a widely used GWAS SNP typing panel; SNPs from the 1000 Genomes project; SNPs extracted from 24 personal genomes (see personal genome variants track at http://main.genome-browser.bx.psu.edu (ref. 80)), all shown as blue bars. In addition, a further control used 1,000 randomizations from the genotyping SNP panel, matching the SNPs with each NHGRI catalogue SNP for allele frequency and distance to the nearest TSS (light blue bars with bounds at 1,5 times the interquartile range). For both DHSs and transcription-factor-binding regions, a larger proportion of overlaps with GWAS-implicated SNPs is found compared to any of the controls sets. b, Aggregate overlap of

phenotypes to selected transcription-factor-binding sites (left matrix) or DHSs in selected cell lines (right matrix), with a count of overlaps between the phenotype and the cell line/factor. Values in blue squares pass an empirical P-value threshold ≤0.01 (based on the same analysis of overlaps between randomly chosen, GWAS-matched SNPs and these epigenetic features) and have at least a count of three overlaps. The P value for the total number of phenotype-transcription factor associations is <0.001. c, Several SNPs associated with Crohn's disease and other inflammatory diseases that reside in a large gene desert on chromosome 5, along with some epigenetic features indicative of function. The SNP (rs11742570) strongly associated to Crohn's disease overlaps a GATA2 transcription-factor-binding signal determined in HUVECs. This region is also DNase I hypersensitive in HUVECs and T-helper T<sub>H</sub>1 and T<sub>H</sub>2 cells. An interactive version of this figure is available in the online version of the paper.

- 88% of GWAS SNPs are intronic or intergenic of unknown function
- We found that 12% of these GWAS-SNPs overlap transcriptionfactor-occupied regions whereas 34% overlap DHSs
- GWAS SNPs are particularly enriched in the segmentation classes associated with enhancers and TSSs across several cell types

## Summary & Critique




### Summary

 The unprecedented number of functional elements identified in this study provides a valuable resource to the scientific community as well as significantly enhances our understanding of the human genome.

### Critique

- Was it correct?
- What is functional?
- What is conservation?
- What was the control?
- What are the tradeoffs of organizing so much research (\$288M!) around a single project; will other groups successfully use these data?

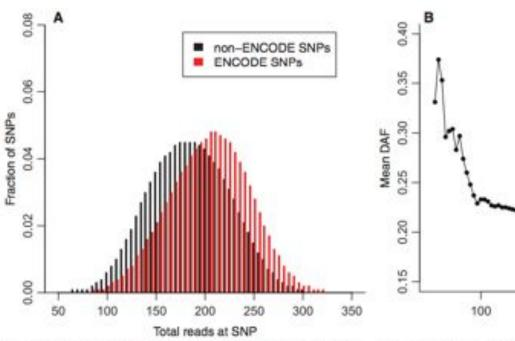


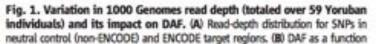
### Comment on "Evidence of Abundant Purifying Selection in Humans for Recently Acquired Regulatory Functions"

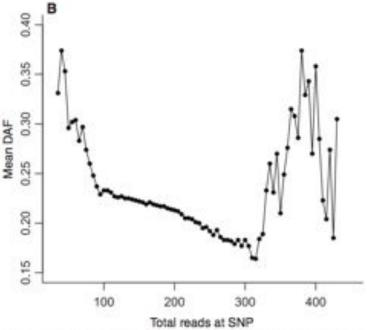


Phil Green\* and Brent Ewing

Ward and Kellis (Reports, 28 September 2012, p. 1675; published online 5 September 2012) found altered patterns of human polymorphism in biochemically active but non-mammalian-conserved genomic regions relative to control regions and interpreted this as due to lineage-specific purifying selection. We find on closer inspection of their data that the polymorphism trends are primarily attributable to mutational variation and technical artifacts rather than selection.







of read depth, for non-ENCODE SNPs. DAF decreases with increasing depth, due to increasing sensitivity to detect rare variants; the reverse trend at depths above 300 likely reflects the presence of spurious "paralogue-collapse" SNPs.

### On the Immortality of Television Sets: "Function" in the Human Genome According to the Evolution-Free Gospel of ENCODE

Dan Graur<sup>1,\*</sup>, Yichen Zheng<sup>1</sup>, Nicholas Price<sup>1</sup>, Ricardo B.R. Azevedo<sup>1</sup>, Rebecca A. Zufall<sup>1</sup>, and Eran Elhaik<sup>2</sup>

<sup>1</sup>Department of Biology and Biochemistry, University of Houston

<sup>2</sup>Department of Mental Health, Johns Hopkins University Bloomberg School of Public Health

\*Corresponding author: E-mail: dgraur@uh.edu.

Accepted: February 16, 2013

#### Abstract

A recent slew of ENCyclopedia Of DNA Elements (ENCODE) Consortium publications, specifically the article signed by all Consortium members, put forward the idea that more than 80% of the human genome is functional. This claim flies in the face of current estimates according to which the fraction of the genome that is evolutionarily conserved through purifying selection is less than 10%. Thus, according to the ENCODE Consortium, a biological function can be maintained indefinitely without selection, which implies that at least 80 – 10 = 70% of the genome is perfectly invulnerable to deleterious mutations, either because no mutation can ever occur in these "functional" regions or because no mutation in these regions can ever be deleterious. This absurd conclusion was reached through various means, chiefly by employing the seldom used "causal role" definition of biological function and then applying it inconsistently to different biochemical properties, by committing a logical fallacy known as "affirming the consequent," by failing to appreciate the crucial difference between "junk DNA" and "garbage DNA," by using analytical methods that yield biased errors and inflate estimates of functionality, by favoring statistical sensitivity over specificity, and by emphasizing statistical significance rather than the magnitude of the effect. Here, we detail the many logical and methodological transgressions involved in assigning functionality to almost every nucleotide in the human genome. The ENCODE results were predicted by one of its authors to necessitate the rewriting of textbooks. We agree, many textbooks dealing with marketing, mass-media hype, and public relations may well have to be rewritten.

Key words: junk DNA, genome functionality, selection, ENCODE project.

### Deletion of Ultraconserved Elements Yields Viable Mice

Nadav Ahituv1,2", Yiwen Zhu1, Axel Visel1, Amy Holt1, Veena Afzal1, Len A. Pennacchio1,2, Edward M. Rubin1,2\*

1 Genomics Division, Lawrence Berkeley National Laboratory, Berkeley, California, United States of America, 2 United States Department of Energy Joint Genome Institute, Walnut Creek, California, United States of America

Ultraconserved elements have been suggested to retain extended perfect sequence identity between the human, mouse, and rat genomes due to essential functional properties. To investigate the necessities of these elements in vivo, we removed four noncoding ultraconserved elements (ranging in length from 222 to 731 base pairs) from the

mouse genome. To maximize the like enhancers in a mouse transgenic assa inactivated in the mouse and when th resulting lines of mice lacking these abnormalities when assayed for a valaddition, more targeted screens, info investigated elements had been alter of all the possible phenotypic impact necessarily reflect crucial functions re-

Citation: Ahituv N, Zhu Y, Visel A, Holt A, Afzal V, et al.

### **Author Summary**

It is widely believed that the most evolutionarily conserved DNA sequences in the human genome have been preserved because of their functional importance and that their removal would thus have a devastating effect on the organism. To ascertain this we removed from the mouse genome four ultraconserved elements—sequences of 200 base pairs or longer that are 100% identical among human, mouse, and rat. To our surprise, we found that the mice lacking these elements are viable, fertile, and show no apparent abnormalities. This completely unexpected finding indicates that extreme levels of DNA sequence conservation are not necessarily indicative of an indispensable functional nature.



### The ENCODE project: Missteps overshadowing a success

Two clichés of science journalism have now played out around the ENCODE project. ENCODE's publicity first presented a misleading "all the textbooks

"To clarify what noise means, I propose the **Random Genome Project**. Suppose we put a few million bases of entirely random synthetic DNA into a human cell, and do an ENCODE project on it. Will it be reproducibly transcribed into mRNA-like transcripts, reproducibly bound by DNA-binding proteins, and reproducibly wrapped around histones marked by specific chromatin modifications? I think yes.

A striking feature of genetic regulation is that regulatory factors (proteins or RNAs) generally recognize and bind to small sites, small enough that any given factor will find specific binding sites even in random DNA. Promoters, enhancers, splice sites, poly-A addition sites, and other functional features in the genome all have substantial random occurrence frequencies. These sites are not nonspecific in a random genome. They are specific sequences, albeit randomly occurring and not under selection for any function.

Would biochemical activities in the random genome be regulated under different conditions? For example, would they be cell type-specific? Surely yes, because the regulatory factors themselves (such as transcription factors) are regulated and expressed in specific cell types and conditions."



### The ENCODE project: Missteps overshadowing a success

"There are three categories of big science: the big experiment, the map, and the leading wedge. A big experiment is driven by a single question or hypothesis test, but requires a large scale community investment. [...] A map is a data resource — comprehensive, complete, closed ended — to be used by multiple groups, over a long time, for multiple purposes. The decision to build a map is a cost/benefit calculation, weighed against individual labs who are already making piecemeal maps in an ill coordinated fashion, especially when small groups lack technical expertise to make the map well. A failure mode with a map is to miscalculate the cost/benefit analysis and make a map that too few individual labs will use.

ENCODE and some of its critics have fallen into similar traps. In trying to make the result sound important, ENCODE's publicity spun it retrospectively as a hypothesis test, but ENCODE was not designed to test anything. ENCODE is a map: it should have been published and defended as such. And while its critics argue over an interpretation that wasn't in ENCODE's mission to begin with, ENCODE's planners should also recognize that as ENCODE now moves into a new funding phase, it may be headed for a failure mode in its actual mission. The cost/benefit calculation is rapidly changing. ENCODE's technologies (all based on high throughput sequencing) are now widely and inexpensively available in individual labs.



Bruce Alberts is Editorin-Chief of Science.

# **EDITORIAL**

### The End of "Small Science"?

I AM PROMPTED TO WRITE THIS EDITORIAL BY THE RELEASE OF 30 PAPERS THIS MONTH FROM THE ENCODE Project Consortium. This decade-long project involved an international team of 442 scientists who have compiled what is being called an "encyclopedia of DNA elements," a comprehensive list of functional elements in the human genome. The detailed overview is expected to spur further research on the fundamentals of life, health, and disease. ENCODE exemplifies a "big-science" style of research that continues to sweep the headlines, and the increased efficiency of data production by such projects is impressive. Does this mean that the highly successful "small-science" era of biological research will soon be over? Will government funding increasingly favor big-science projects? I certainly hope that the answer is no.

Each year, the amount of factual information that scientists acquire about cells increases and, stimulated by -omics projects, the compilations of data expand at a tremendous rate. But the grand challenges that remain in attaining a deep understanding of the chemistry of life will require going beyond detailed catalogs. Ensuring a successful future for the biological sciences will require restraint in the growth of large centers and -omics-like projects, so as to provide more financial support for the critical work of innovative small laboratories striving to understand the wonderful complexity of living systems.

— Bruce Alberts

10.1126/science.1230529